
# Card D: 3 Piece Landscape Card



Cut the  $4" \times 5 \frac{1}{4}"$  DSP into 3 strips that measure  $1 \frac{5}{8}" \times 4"$ 

### **Current Materials:**

- Cardstock: Evening Evergreen, Gold Foil, & Basic White
- •Ink: Evening Evergreen






### New Materials:

- •Symbols of Fortune DSP
- •Bough Punch
- •Eden's Garden Stamps
- Mother of Pearl cardstock


stampwithtlc.com Images © 2021 Stampin' Up!

## Card E: Skinny Topper Card





Cut the  $4" \times 5 \frac{1}{4}"$  DSP on the long side at 4" creating a  $4" \times 4"$  square and a strip of  $1 \frac{1}{4}" \times 4"$  rectangle. Flip one of the pieces over and adhere to your card base.



#### Materials:

- •Sweet Talk DSP
- •Mason Jar Punch
- Window Sheet
- ullet Gorgeous Grape Cardstock
- •Special Moments Stamps
- •StazOn Tuxedo Black ink

stampwithtlc.com Images © 2021 Stampin' Up!