## Retiform Technique Card A



Measurements are just suggestions. When I made my samples, I just estimated areas by holding the stamps in different sections of the card.

3 ¾" x 5"

1	1⁄8"	X
1 1/8"		

3 ¾" x 5"

1 1/8" x 1 1/8"

2 %" x 5"

stampwithtlc.com

#### Retiform Technique Card B



I used several sticky notes for my masks.

New masking paper is coming in the new annual catalog that comes out in May '22!

Use sponge daubers or a blending brush to ink edges.

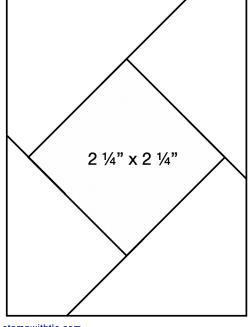
3 %" x 5 1/8"

Step 1: Start by placing sticky notes around the center of the cardstock creating the center square.

Step 2: Ink edges of the square with dauber or brush.

Step 3: Stamp image of choice before removing sticky notes.

Step 4: move sticky notes to next section and repeat process.



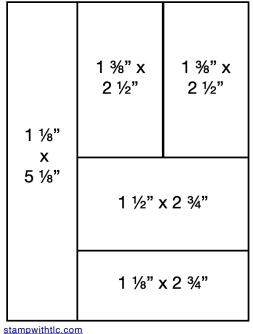
stampwithtlc.com

### Retiform Technique Card C

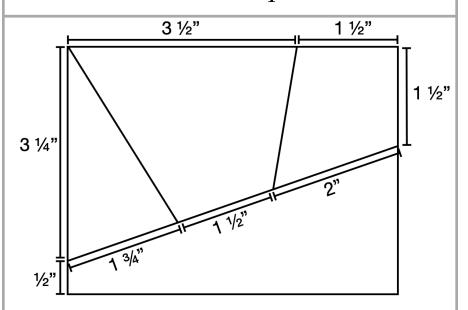


When inking with daubers, start with the dauber on the sticky note and use circular motions to add ink to the cardstock.

3 %" x 5 %"



# Retiform Technique Card D



#### **Product List**

- Dragonfly Garden Cling Stamp Set [154411] \$23.00
- Old Olive 8-1/2" X 11" Cardstock [100702] \$8.75
- Soft Suede 8-1/2" X 11" Cardstock [115318] \$8.75
- Melon Mambo 8-1/2" X 11" Cardstock [115320] \$8.75
- Early Espresso 8-1/2" X 11" Cardstock [119686] \$8.75
- Basic White 8 1/2" X 11" Cardstock [159276] \$9.75
- Melon Mambo Classic Stampin' Pad [147051] \$7.50
- Old Olive Classic Stampin' Pad [147090] \$7.50
- Soft Suede Classic Stampin' Pad [147115] \$7.50
- Brushed Brass Butterflies [158136] \$10.00
- Champagne Rhinestone Basic Jewels [151193] \$6.00
- <u>Bottled Happiness Photopolymer Stamp Set</u> [158684] \$23.00 (Available starting May 2022)

stampwithtlc.com