

Quick Designer Series Paper Cards 1





The sample cards are made with a sheet of DSP with borders on two sides so that you can make 6 guick cards with large directional designs, but any DSP will work.



Portrait A2 Card Base 5 ½" x 8 ½" scored on the long side at 4

CS Mat: 4 1/8" x 5 3/8"

DSP: 4" x 5 1/4"

Double Oval Punch for sentiment.


Basic White CS for inside of card: 4" x 5 1/4"

Quick Designer Series Paper Cards 2





I cut from both sides of the border paper at 5 1/4" and then cut each 5 1/4" x 12" piece into 3 pieces measuring 4" x 5 1/4". This leaves a 1 1/2" x 12 piece from the middle of the DSP. I have used this piece in the past for the sentiment piece, but it was not needed with these samples.



Product List

- Rustic Harvest 12" X 12" (30.5 X 30.5 Cm) Designer Series Paper [159633] \$12.00
- Awash In Beauty 12" X 12" (30.5 X 30.5 Cm) Designer Series Paper [158973] \$12.00
- Splendid Day 12" X 12" (30.5 X 30.5 Cm) Specialty Designer Series Paper [159666] \$15.00
- Double Oval Punch [154242] \$19.00
- Days To Remember Photopolymer Stamp Set (English) [155026] \$17.00
- Peaceful Moments Cling Stamp Set (English) [151595] \$21.00
- Nature's Prints Cling Stamp Set (English) [158793] \$25.00
- Heavenly Hollyhocks Photopolymer Stamp Set (English) [158874] \$19.00

Cardstock used: Cajun Craze, Basic White, Basic Black, Polished Pink, and Granny Apple Green