
## Umbrella Days Quadrangle Card 1



Basic White Card Base:  $5 \frac{1}{2}$ " x  $8 \frac{1}{2}$ " scored on the long side at  $4 \frac{1}{4}$ "

Blueberry Bushel Mat: 4" x 5 1/4"

Basic White Mat: 3 <sup>3</sup>⁄<sub>4</sub>" x 5"

6" x 6" piece of DSP cut using the cutting guide.

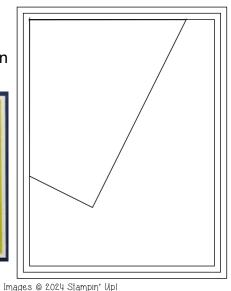
Lay the DSP piece on the White Cardstock as a guide to stamp the sentiment.

Glue the DSP to the Basic White and use Stampin' Dimensionals to attach the Basic Black diecut to the Basic White (or just glue it down).

Cards can be Portrait or Landscape. This cutting technique works best with non directional paper.

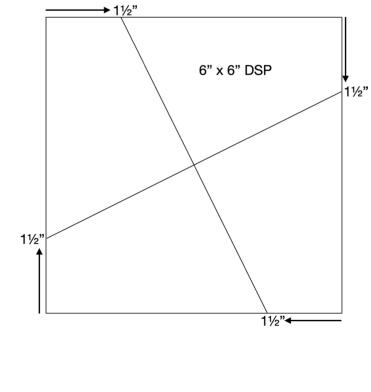


stampwithtlc.com.



## Umbrella Days Quadrangle Card 2

6" X 6" Designer Series Paper Cutting Guide. One piece will make 4 cards.



## **Product List**

- Full Of Life 6" X 6" (15.2 X 15.2 Cm) Designer Series Paper [163357] \$12.50
- Basic White 8 1/2" X 11" Cardstock [159276] \$13.00
- <u>Blueberry Bushel 8-1/2" X 11" Cardstock [146968] \$11.50</u>
- Rainbow Adhesive Backed Dots [162758] \$9.00
- Umbrella Days Dies Available Nov. 5, 2024